

## Thursday, June 13, 2019

## Market Themes/Strategy/Trading Ideas

- The USD (and JPY) climbed against the majors on Wednesday as investor sentiment remained nervous in the face of sustained Sino-US trade worries and even static surrounding Trump's warning on sanctions relating to Russia's Nord Stream 2 natural gas pipeline. AUD (soft China monetary aggregates) and CAD (sliding crude) also underperformed across the board. On the US data front, US May core CPI came softer than expectations at +0.1% mom (consensus: +0.2% mom).
- Global yield curves softened, and against a backdrop of negative global equities, slumping crude and higher gold, the FXSI (FX Sentiment Index) inched higher within Risk-Neutral territory.
- In a flux. Global market unease may continue to permeate intra-day, imparting
  negative stress on the cyclicals but with market-implied odds for a FOMC rate cut
  in July pretty much in the bag, high conviction directionality may prove lacking. In
  the interim, expect the AUD-USD to search lower in view of the latest labor
  market numbers.



**Firming stance.** Ahead of the German May CPI and EC April industrial production readings as well as the EU finance ministers' meeting today, expect the EUR-USD to remain consolidative. With short term implied valuations also coming off recent highs, expect some base building around the 100-day MA (1.1273).

Treasury Research & Strategy

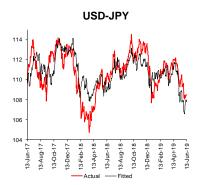
### **Emmanuel Ng**

+65 6530 4037 ngcyemmanuel@ocbc.com

#### **Terence Wu**

+65 6530 4367 TerenceWu@ocbc.com

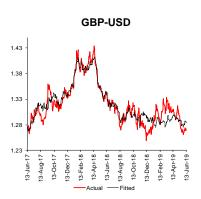




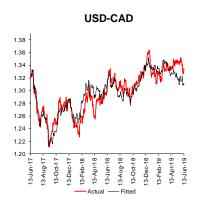
**Neutral but risk to downside.** Risk aversion notwithstanding, short term implied valuations for the USD-JPY remain range consolidative after from the beginning of the month. Pending further headline risk, expect a nexus at the 108.50 neighborhood with risk towards 108.00.



**Neutral/heavy.** Negative read on the May labor market data despite the headline number topping expectations at +42.3k this morning. The unemployment rate was static at 5.2% (mkts were expecting a drop to 5.1%). Meanwhile, full time employment change was still minimal at +2.4k. These numbers we think underscore the RBA's view of the need to further reduce the slack in the labor market. Shadow the softening short term implied valuations towards 0.6900.



**Stabilizing.** With a no-deal Brexit scenario still in play (Parliament defeated a measure to block a no-deal Brexit on Wednesday), the GBP sank below 1.2700. The Conservative Party leadership ballot today may keep investors on their toes and erode upside potential with short term implied valuations also topping off slightly. Expect an anchor at 1.2700 within 1.2615-1.2755.

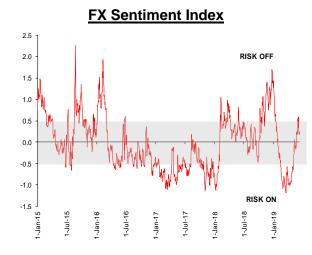


**Consolidate.** Short term implied valuations for USD-CAD are attempting to bottom out and the recent downside impetus may stall in the near term. As such, expect good support towards the 200-day MA (1.3277) for now with 1.3380 seen capping.



#### **Asian Markets**

- USD-Asia: Refocusing back on risk aversion. A retreat in EM FX/equities overnight, and a deluge of negative trade-related headlines gave Asia an overall risk-off tone to start the day. Chinese data also did not provide much cheer, with May CPI/PPI readings came in largely in line with expectations but monetary aggregates (including new yuan loans) were weaker than expected. With the dollar regaining its footing somewhat, the bias is for the USD-Asia to edge higher on an intraday basis. Nevertheless, we remain somewhat skeptical about a return of dollar strength for now, and expect any rebound in USD-Asia to have limited shelf-life.
- With the Fed moving to a softer posture on rate cuts, we think Asian central banks that had been
  holding out previously may finally be acquiescing. Latest comments out of the Bank of Korea and
  Indonesia's Finance Minister appear validate this view. On Indonesia, recent comments from BI
  Governor and Deputy Governor also indicate room for considering a more accommodative policy but
  volatility considerations may curb BI's enthusiasm for aggressive cuts.
- Asia flow environment: Bond inflows may be given a further boost. With Asian central banks
  adopting an easing posture, and risk aversion not explicitly boiling over for now, the background
  conditions for bond inflows are shifting more positive. This may give the (already strong) bond inflow
  momentum a further boost. Apart from South Korea, bond inflows are also picking up strongly in India
  and Thailand. Overall equity outflow momentum, on the other hand, is showing some initial signs of
  compression from deep outflow situation.
- USD-SGD: May have bottomed in the near term. The USD-SGD tracked the broad dollar higher, rejecting support levels at the 55-day MA (1.3639). Near-term downside support moved higher to the 200-day MA (1.3654). Expect the pair to make another push for 1.3680, before 1.3700. Meanwhile, SGD NEER eased lower as expected, standing at +1.40% above its perceived parity (1.3855), with NEER-implied USD-SGD thresholds firmer. Note that retail sales contracted for the third consecutive month, and coming in below expectations (-1.80% vs. consensus -0.20%). We think this is in-line with the recent soft macro outlook.



## **Technical Support and resistance levels**

	S2	S1	Current	R1	R2
EUR-USD	1.1200	1.1220	1.1296	1.1300	1.1348
GBP-USD	1.2600	1.2613	1.2695	1.2700	1.2753
AUD-USD	0.6865	0.6900	0.6916	0.7000	0.7007
NZD-USD	0.6482	0.6500	0.6578	0.6600	0.6620
USD-CAD	1.3277	1.3300	1.3330	1.3400	1.3412
USD-JPY	107.82	108.00	108.22	109.00	110.31
USD-SGD	1.3648	1.3654	1.3666	1.3700	1.3837
EUR-SGD	1.5322	1.5400	1.5437	1.5463	1.5478
JPY-SGD	1.2479	1.2600	1.2629	1.2687	1.2700
GBP-SGD	1.7266	1.7300	1.7350	1.7400	1.7545
AUD-SGD	0.9400	0.9442	0.9452	0.9455	0.9500
Gold	1292.78	1300.00	1331.60	1347.70	1353.26
Silver	14.25	14.70	14.78	14.78	14.80
Crude	50.60	51.00	51.08	51.10	59.55

Source: OCBC Bank

Source: OCBC Bank



# Trade Ideas

	Inception	B/S	Currency	Spot/Outright	Target	Stop/Trailing Stop	Rationale				
	TACTICAL										
1	14-May-19	s	AUD-JPY	76.12	73.90	77.20	Escalating Sino-US trade tensions				
2	07-Jun-19	В	EUR-USD	1.1266	1.1465	1.1165	Pitting the ECB against the FOMC				
	STRUCTURAL										
			-				_				
RECENTLY CLOSED TRADE IDEAS											
	Inception Close	B/S	Currency	Spot		Close	Rationale	P/L (%)*			
1	19-Mar-19 16-May-19		Long 2M USD-SGD 25-delta strangle Spot ref: 1.3508; Strikes: 1.3618, 1.3371; Exp: 16/05/19; Cost: 0.41%			Relatively depressed vol surface ahead of imminent global headline risks	0.06				



This publication is solely for information purposes only and may not be published, circulated, reproduced or distributed in whole or in part to any other person without our prior written consent. This publication should not be construed as an offer or solicitation for the subscription, purchase or sale of the securities/instruments mentioned herein. Any forecast on the economy, stock market, bond market and economic trends of the markets provided is not necessarily indicative of the future or likely performance of the securities/instruments. Whilst the information contained herein has been compiled from sources believed to be reliable and we have taken all reasonable care to ensure that the information contained in this publication is not untrue or misleading at the time of publication, we cannot guarantee and we make no representation as to its accuracy or completeness, and you should not act on it without first independently verifying its contents. The securities/instruments mentioned in this publication may not be suitable for investment by all investors. Any opinion or estimate contained in this report is subject to change without notice. We have not given any consideration to and we have not made any investigation of the investment objectives, financial situation or particular needs of the recipient or any class of persons, and accordingly, no warranty whatsoever is given and no liability whatsoever is accepted for any loss arising whether directly or indirectly as a result of the recipient or any class of persons acting on such information or opinion or estimate. This publication may cover a wide range of topics and is not intended to be a comprehensive study or to provide any recommendation or advice on personal investing or financial planning. Accordingly, they should not be relied on or treated as a substitute for specific advice concerning individual situations. Please seek advice from a financial adviser regarding the suitability of any investment product taking into account your specific investment objectives, financial situation or particular needs before you make a commitment to purchase the investment product. OCBC and/or its related and affiliated corporations may at any time make markets in the securities/instruments mentioned in this publication and together with their respective directors and officers, may have or take positions in the securities/instruments mentioned in this publication and may be engaged in purchasing or selling the same for themselves or their clients, and may also perform or seek to perform broking and other investment or securities-related services for the corporations whose securities are mentioned in this publication as well as other parties generally.

This report is intended for your sole use and information. By accepting this report, you agree that you shall not share, communicate, distribute, deliver a copy of or otherwise disclose in any way all or any part of this report or any information contained herein (such report, part thereof and information, "Relevant Materials") to any person or entity (including, without limitation, any overseas office, affiliate, parent entity, subsidiary entity or related entity) (any such person or entity, a "Relevant Entity") in breach of any law, rule, regulation, guidance or similar. In particular, you agree not to share, communicate, distribute, deliver or otherwise disclose any Relevant Materials to any Relevant Entity that is subject to the Markets in Financial Instruments Directive (2014/65/EU) ("MiFID") and the EU's Markets in Financial Instruments Regulation (600/2014) ("MiFIR") (together referred to as "MiFID II"), or any part thereof, as implemented in any jurisdiction. No member of the OCBC Group shall be liable or responsible for the compliance by you or any Relevant Entity with any law, rule, regulation, guidance or similar (including, without limitation, MiFID II, as implemented in any jurisdiction).

Co.Reg.no.:193200032W